

Monolithic Membrane 6125® Hot-Applied Rubberized Asphalt

Environmental Product Declaration


This document constitutes the Environmental Product Declaration (EPD) of **Hydrotech Membrane Corporation's Monolithic Membrane 6125® (MM6125®) manufactured in Montreal, Canada.** This EPD was developed in compliance with CAN/CSA-ISO 14025, ISO 21930 and has been verified by Lindita Bushi, Athena Sustainable Materials Institute.

This **cradle-to-gate with options** EPD presents the life cycle assessment (LCA) results for raw material supply, transport and manufacturing stages as well as downstream stages such as transport to the project site, installation and end-of-life management. The LCA was performed by Groupe AGÉCO.

For more information about Hydrotech, please go to <u>www.hydrotechmembrane.ca</u>.

Issue date: March 12, 2023







This environmental product declaration (EPD) for hot-applied rubberized asphalt membrane is in accordance with CAN/CSA-ISO 14025 and ISO 21930. EPDs within the same product category but from different programs may not be comparable. This EPD reports environmental impacts based on established life cycle impact assessment methods. The reported environmental impacts are estimates, and their level of accuracy may differ for a particular product line and reported impact. LCAs do not generally address site-specific environmental issues related to resource extraction or toxic effects of products on human health. Unreported environmental impacts include (but are not limited to) factors attributable to human health, land use change and habitat destruction. EPDs do not report product environmental performance against any benchmark.

Program operator	CSA Group 178 Rexdale Blvd, Toronto, ON, Canada M9W 1R3 <u>www.csagroup.org</u>
Product	Monolithic Membrane 6125® – Hot-Applied Rubberized Asphalt
EPD registration number	5064-6251
EPD recipient organization	Hydrotech Membrane Corporation 10951 Parkway Blvd. Montreal (Borough Anjou), QC, Canada, H1J 1S1 <u>www.hydrotechmembrane.ca</u>
Reference PCR	Product Category Rules For Preparing an Environmental Product Declaration for Water-Resistive and Air Barriers, version 1 (UNCPC 54530 and/or CSC/CSI MasterFormat designations 072500, 072600 and 072700) By ASTM International (2017) Valid until September 2023
Date of issue (approval)	March 12, 2023
Period of validity	March 12, 2023 – March 11, 2028

The PCR review was conducted by:	Thomas P. Gloria (Industrial Ecology Consultants)	
The LCA was performed by:	Groupe AGÉCO julie-anne.chayer@groupeageco.ca <u>www.groupeageco.ca</u>	
This EPD and related data were independently verified	Internal <u>x</u> External Linudita Bushij	
by an external verifier, Lindita Bushi, according to CAN/CSA-ISO 14025:2006 and ISO 21930:2007.	Lindita Bushi, Ph.D. Athena Sustainable Materials Institute 119 Ross Avenue, Suite 100, Ottawa, Ontario, Canada K1Y 0N6 lindita.bushi@athenasmi.org www.athenasmi.org	





This is a summary of the environmental product declaration (EPD) describing the environmental performance of **Monolithic Membrane 6125®** (MM6125®) manufactured by **Hydrotech Membrane Corporation** in Montréal, Canada and distributed by **American Hydrotech**, Inc. in the United States and internationally.



EPD commissionerFand ownerMHydrotechMMembrane Corp.

Period of validity March 12, 2023 to March 11, 2028

Program operator and registration number CSA Group 5064-6251 Product Category Rule Water-Resistive and Air Barriers v.1 (ASTM International, 2017) LCA and EPD consultants Groupe AGÉCO

Product description

Hot-applied rubberized asphalt membrane for waterproofing and roofing applications.

Declared unit

1 m^2 of installed hot-applied rubberized asphalt membrane with a thickness of 5.56 mm (219 mils) and a specific gravity of 1.15 (i.e. 6.39 kg/m² or 1.3 lb/ft²).

Material content (% of total product mass)

Asphalt	40 - 70%
Recycled oil	7 - 13 %
Polymer (SBS)	7 - 13 %
Filler	15 – 40 %
Rubber crumb (SBR)	5 – 10 %

Life cycle stages included:

Raw material supply (A1), raw material transport (A2), manufacturing (A3), transport to site (A4), installation (A5) and end-of-life management (C2-C4) stages.

What is a Life Cycle Assessment (LCA)?

LCA is a science-based and internationally recognized tool to evaluate the relative potential environmental and human health impacts of products and services throughout their life cycle, beginning with raw material extraction and including all aspects of transportation, production, use, and end-of-life treatment. The method is defined by the International Organization for Standardization (ISO) 14040 and 14044 standards.

Why an Environmental Product Declaration (EPD)?

Hydrotech is seeking to communicate its environmental performance to clients and to position its products through a rigorous and recognized approach, an EPD. By selecting products with an EPD, building projects can earn credits towards the Leadership in Energy and Environmental Design (LEED) rating system certification. In the latest version of the program (LEED v4), points are awarded in the Materials and Resources category.

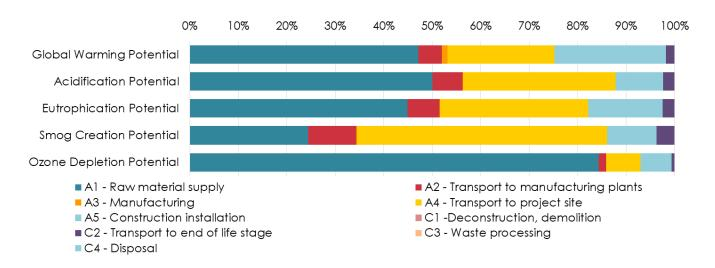




Environmental impacts

The environmental impacts of hot-applied rubberized asphalt membrane to cover 1 square meter (m²) and 1 square foot (ft²) of surface are summarized below for the main environmental indicators (based on life cycle impact assessment method TRACI 2.1). Refer to the LCA report or full EPD for more detailed results.

Indicators	Per 1 m ² of surface covered with MM6125®	Per 1 ft ² of surface covered with MM6125®
Global warming potential (kg CO ₂ eq.)	5.12	0.48
Acidification potential (kg SO ₂ eq.)	0.03	2.86 x 10 ⁻³
Eutrophication potential (kg N eq.)	3.72 x 10 ⁻³	3.46 x 10 ⁻⁴
Smog creation potential (kg O3 eq.)	5.63 x10 ⁻¹	5.23 x 10 ⁻²
Ozone depletion potential (kg CFC-11 eq.)	4.11 ×10-6	3.82 x 10-7



Relative contribution of each life cycle stage to the overall environmental impacts

Additional environmental information¹

MM6125® is **made of post-consumer inert filler**, **recycled tires and recycled oil**. Through the manufacture of its products, Hydrotech thus contributes to the diversion of materials from landfills. The post-consumer recycled content as well as the publication of this EPD could help projects integrating MM6125® to earn up to **3 potential points** towards LEED®v4 rating systems.

For more information: <u>http://www.hydrotechmembrane.ca/</u>

¹ References related to this additional environmental information are detailed in section 5 of the EPD





1. Description of Hydrotech Membrane Corporation

Hydrotech Membrane Corporation, a Canadian-based company, is a leader in the manufacturing of premium waterproofing and roofing products. The company is the manufacturer of Monolithic Membrane 6125® (MM6125®), a unique hot-applied rubberized asphalt for waterproofing and roofing applications distributed in North America and Internationally.

Hydrotech Membrane Corporation has achieved continued growth through the addition of new products and assemblies and expansion of marketing efforts. Hydrotech's products are sold through an extensive network of sales representatives, many of whom are recognized industry-wide as roofing and waterproofing experts. Furthermore, Hydrotech's products are only installed by approved contractors to ensure quality of workmanship during installation.

Hydrotech's commitment to environmental sustainability is demonstrated in the development of long lasting waterproofing assemblies and the integration of post-consumer recycled content.

2. Description of product

2.1. Definition and product classification

Hydrotech's **Monolithic Membrane 6125®** (MM6125®), the original hot-applied rubberized asphalt membrane, has been entrusted for more than 50 years with keeping high profile structures around the globe watertight. Monolithic Membrane 6125® is designed for use as a waterproofing and roofing membrane, typically on concrete structures in vertical and horizontal applications such as roof decks, parking decks, reflecting pools, plazas, mechanical room sub-floors, foundation walls, mud slabs, tunnels or planters. Monolithic Membrane 6125®, classified under the UN CPC Code 54530, is manufactured in Montreal, Canada with rigid quality control under an ISO 9001 certified quality management system and in conformance with the requirements of The Canadian General Standards Board, CGSB-37.50-M89 and ASTM applicable methods (ASTM D-92, ASTM E-96 Procedure E, ASTM D-5329, ASTM D-36, ASTM D-08.22 Draft 2, ASTM D-896-84 Procedure 7.1 Note 8). MM6125® has a water vapor permeability of 0.005 ng/Pa.s.m (0.004 perms inch). Table 1 summarizes the technical data related to MM6125®.

Product type and performance	Selected physical properties
Waterproofing, fluid-applied	Color: black Thickness: depending on the roofing system, different thicknesses could be applied Specific gravity: 1.15 Water vapor permeance: 1.1 ng/Pa.s.m2 (=0.02 perms) – ASTM E96 Procedure E Water vapor permeability: 0.005 ng/Pa.s.m (= 0.004 perms inch) – ASTM E96 Procedure E


Table 1: Technical data for MM6125®

More information on MM6125® is available on the product's website: <u>http://www.hydrotechmembrane.ca/assemblies/waterproofing</u>





Figure 1 : Monolithic Membrane 6125®



2.2. Production of Monolithic Membrane 6125®

MM6125® is made of asphalt, polymer (SBS), rubber crumb (SBR), recycled oil and inert filler using the following formulation.

Table 2: Material content of MM6125®

Material	% of total mass
Asphalt	40 – 70%
Recycled oil	7 - 13 %
Polymer (SBS)	7 - 13 %
Inert filler	15 – 40 %
Rubber crumb (SBR)	5 – 10 %

3. Scope of EPD

3.1. Declared unit

A declared unit is used in lieu of a functional unit since this cradle-to-gate with options EPD does not include all of the life cycle stages (i.e. the maintenance stage is not considered). It is the reference unit on which the quantities of material inputs, energy inputs, emissions and waste are based for the modeling of the life cycle of MM6125®. LCA results are also reported on the basis of this reference unit. The declared unit is defined as follows:

1 m² of installed hot-applied rubberized asphalt membrane with a thickness of 5.56mm (219 mils) and a specific gravity of 1,15

The weight of the membrane required to fulfill the declared unit is 6.39 kg per m² (1.3 lb per ft²).





3.2. System boundaries

The product, construction process and end of life stages included in this cradle-to-gate with options EPD are shown in Table 3 and Figure 2.

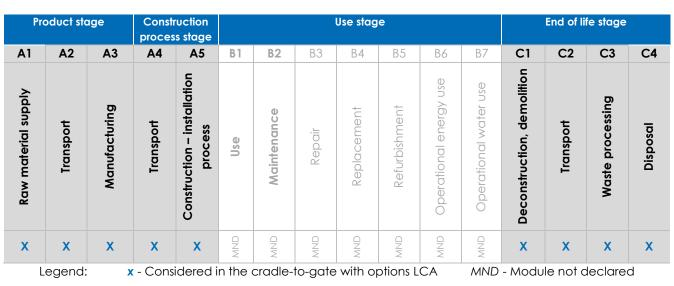
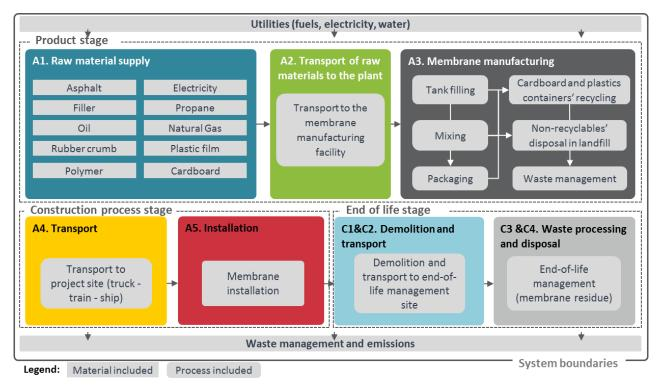


Table 3: Life cycle stages considered according to 21930









More precisely, the life cycle stages include the following processes:

A1. RAW MATERIAL SUPPLY

This stage includes the extraction and processing of raw materials that make up the membrane such as bitumen and polymer (SBS). It also takes into account the recycling process of secondary materials used in the membrane such as inert filler, rubber crumb (SBR) and recycled oil. The transport for the collection of secondary materials is also considered in this stage. The generation of electricity, extraction and refining of natural gas and propane used in the manufacturing process are also included.

A2. TRANSPORT OF RAW MATERIALS TO THE PLANT

All processed and secondary materials are transported from the suppliers to Hydrotech's facility by truck.

A3. MEMBRANE MANUFACTURING

The membrane manufacturing process requires natural gas (heating tanks and facility), electricity (lighting, pumps and motors) and propane (forklifts). At this stage, all the raw materials are put into the mixing equipment and mixed. All equipment is heated to keep the mixture in a fluid state. Once the mixing process is over, the membrane (in a fluid state) is poured into cardboard boxes that contain a LDPE plastic bag. In each batch, samples are collected and tested.

A4. TRANSPORTATION TO PROJECT SITE

The membrane is usually transported from the manufacturing plant directly to project sites. Depending on the location of the project site, different modes of transport are used. For membranes sold in North America, most of the transport is done by truck, but for some project sites in the United States and Western Canada, membranes are shipped by train. For membranes sold internationally, the transport is done by truck and ship.

A5. INSTALLATION: MEMBRANE APPLICATION

Once the membrane is delivered to the project site, it is melted and agitated using a melter (e.g. "Air- or oil-jacketed hot rubber melter") powered by propane and gasoline or diesel fuel or electricity². The membrane is then applied to the substrate with a squeegee. With this process, there is virtually no product loss since only the quantity of membrane needed is melted and applied and the unused membrane can be kept for another project.



C1. DECONSTRUCTION, DEMOLITION

The deconstruction of the membranes is usually done with rest of the building. As mentioned in section 4.2, the energy used for the deconstruction of the membrane is considered negligible in comparison with the deconstruction of the whole building and therefore excluded from the system boundaries.

² Over the past years, the propane and gasoline melter was the most widely used. The diesel-powered melter is only used 8% of the time and electricity-powered melter, 2% of the time. The results published in this report are based solely on the use of a propane and gasoline melter.





C2. TRANSPORTATION TO END-OF-LIFE MANAGEMENT SITE

The membrane is transported by truck to landfill sites only when the structure (i.e. building) on which it was applied reaches the end of its useful life and is then deconstructed or demolished. MM6125® is expected to have the same useful lifetime as the structure.

C3 & C4. WASTE PROCESSING AND DISPOSAL

Since the membrane applied to the substrate is rarely removed through mechanical means, but rather coated-over, it is assumed that it is all disposed of at the landfill at the end of structure's life.

3.3 Geographical and temporal boundaries

The geographical boundaries are representative of current equipment and processes associated with hot-applied rubberized asphalt membrane manufacturing in Quebec, as well as use and disposal in North America, and Asia. Since the data was collected for the year 2016-2017, it is considered temporarily representative (i.e. less than 5 years old).

4. Environmental impacts

This cradle-to-gate with options life cycle assessment has been conducted according to ISO 14040 and 14044 standards and Product Category Rules For Preparing an Environmental Product Declaration for Water-resistive and Air Barriers, version 1 (ASTM International, 2017). Environmental impacts were calculated with the impact assessment method TRACI 2.1. The Cumulative Energy Demand method (CED) (version 2.0) was used to calculate Total Primary Energy Consumption. The description of these indicators reported is provided in the glossary (section 6).

4.1. Assumptions

The main assumptions included in this LCA were related to the average distances for the transport of raw materials, the modes used to transport raw materials (to Hydrotech's facility) and finished product (to project sites), the origin of the crude oil used for asphalt manufacturing and the energy consumption at the manufacturing plant.

4.2. Criteria for the exclusion of inputs and outputs

Based on the requirements of the PCR, input and output flows may be excluded if they represent less than 1% of the cumulative mass of the unit processes or 1% of the cumulative energy of the system model. However, the life cycle inventory (LCI) data must amount to a minimum of 95% of all energy usage and mass flows and the life-cycle impact data must represent a minimum of 95% of all elementary flows for each environmental indicator assessed. All product components and production processes are included when the necessary information is readily available or a reasonable estimate can be made. Based on Groupe AGÉCO's past experience or the relatively low contribution of the life cycle stages to which they pertain, the following processes were excluded:

- Production, maintenance and disposal of machinery and buildings³.
- Heat transfer oil (used to heat the piping system at the plant).
- Energy used for the deconstruction of the structure with the membrane.

³ As per the PCR, capital goods, infrastructure, production equipment, delivery vehicles, laboratory equipment that are not directly consumed in the production process were excluded as well as personnel-related activities and company management and sales activities.





4.3. Data quality

Data sources

Specific data was collected from Hydrotech for operations occurring in the year 2016-2017 (less than 5 years old). **Generic data** collected for the upstream and downstream stages were representative of the North American and worldwide contexts and technologies used.

The LCA model was developed with the SimaPro 8.3 software using ecoinvent 3.3 database which was released in 2016 (less than 1 year). Since most of the data within ecoinvent is of European origin and represent European industrial conditions and processes, several data were adapted to enhance their representativeness of the products and contexts being examined. Ecoinvent is the most complete and recognized internationally LCA database.

Data quality

The overall data quality ratings show that the data used were either very good or good. This data quality assessment confirms the high reliability, representativeness (technological, geographical and time-related), completeness and consistency of the information and data used for this study.

4.4. Allocation

When a process in the membrane's life cycle generates co-products or is directly connected to another system (i.e. the life cycle of another product), the following allocation methods were applied to distribute the impacts between the co-products or linked systems.

Allocation for electricity and natural gas consumption at Hydrotech's manufacturing plant

Since Hydrotech's plant only produced MM6125® and MM6125EU® in the year of reference (September 2016 – August 2017), the energy consumption at the plant is fully (100%) allocated to these products. Also, the energy consumed per kg of membrane is assumed to be the same since the manufacturing process for both membrane is similar. An economic allocation would generate the same results due to their relatively similar cost per kg of membrane.

Allocation for Recycling

As requested in the PCR, recycled materials used by Hydrotech (i.e. rubber crumb, filler and recycled oil) are considered raw materials. The reprocessing, handing, sorting and transportation of these recycled materials are allocated to MM6125®'s life cycle.

Allocation for Transport

For the transport of raw materials and finished membrane, all relevant flows are allocated based on the mass of the transported product.

Ecoinvent Processes with Allocation

Many of the processes in the ecoinvent database also provide multiple functions, and allocation is required to provide inventory data per function (or per process). This study accepts the allocation method used by ecoinvent for those processes. It should be noted that the background allocation methods used in ecoinvent, such as mass or economic allocation, may be inconsistent with the approach used to model the foreground system. While this allocation is appropriate for foreground processes, continuation of this methodology into the background datasets would add complexity without substantially improving the quality of the study.





4.5. Life Cycle Impact Assessment - Results

The following tables show the results separately for MM6125® for each life cycle stage analyzed. These results are for 1 m² and 1 ft² of installed membrane.

Table 4: Environmental Category Indicator results per m² and ft² of Installed Membrane⁴

Impact Category	Stage	1 m ² of MM6125®	1 ft ² of MM6125®
	Product (raw material) (A1)	2.41	0.22
	Product (transport/manufact.) (A2-A3)	0.31	0.03
	Construction (transport) (A4)	1.13	0.11
Global warming potential - kg CO ₂ equiv	Construction (installation) (A5)	1.17	0.11
	End of life (end-of-life) (C2-C4)	0.09	0.01
	Total	5.12	0.48
	Product (raw material) (A1)	0.02	1.43E-03
	Product (transport/manufact.) (A2-A3)	1.93E-03	1.79E-04
Acidification notantial leg CO. aguin	Construction (transport) (A4)	9.67E-03	8.98E-04
Acidification potential - kg SO ₂ equiv	Construction (installation) (A5)	3.03E-03	2.81E-04
	End of life (end-of-life) (C2-C4)	7.09E-04	6.58E-05
	Total	0.03	2.86E-03
	Product (raw material) (A1)	1.67E-03	1.55E-04
	Product (transport/manufact.) (A2-A3)	2.50E-04	2.32E-05
Eutrophication potential kalles	Construction (transport) (A4)	1.14E-03	1.06E-04
Eutrophication potential - kg N eq	Construction (installation) (A5)	5.72E-04	5.31E-05
	End of life (end-of-life) (C2-C4)	9.16E-05	8.51E-06
	Total	3.72E-03	3.46E-04
	Product (raw material) (A1)	0.14	0.01
	Product (transport/manufact.) (A2-A3)	5.65E-02	0.01
Smog creation potential - $kg O_3 eg$	Construction (transport) (A4)	0.29	0.03
Sindy crediton potential - kg O3 eq	Construction (installation) (A5)	5.75E-02	5.34E-03
	End of life (end-of-life) (C2-C4)	2.08E-02	1.93E-03
	Total	5.63E-01	5.23E-02
	Product (raw material) (A1)	3.46E-06	3.22E-07
	Product (transport/manufact.) (A2-A3)	6.52E-08	6.06E-09
Ozone depletion potential - kg CFC-11 equiv	Construction (transport) (A4)	2.93E-07	2.72E-08
	Construction (installation) (A5)	2.63E-07	2.44E-08
	End of life (end-of-life) (C2-C4)	2.42E-08	2.25E-09
	Total	4.11E-06	3.82E-07

Table 5: Total Primary Energy Consumption per m² and ft² of Installed Membrane³

Total Primary Energy Consumption	Stage	1 m ² of MM6125®	1 ft ² of MM6125®
	Product (raw material) (A1)	207.20	19.25
	Product (transport/manufact.) (A2-A3)	4.10	0.38
	Construction (transport) (A4)	18.32	1.70
Non-renewable fossil – MJ (HHV)	Construction (installation) (A5)	16.45	1.53
	End of life (end-of-life) (C2-C4)	1.52	0.14
	Total	247.60	23.00

⁴ Values may not add up due to rounding.



Environmental Product Declaration (EPI			
Total Primary Energy Consumption	Stage	1 m ² of MM6125®	1 ft ² of MM6125
	Product (raw material) (A1)	1.17	0.11
	Product (transport/manufact.) (A2-A3)	0.03	2.78E-03
	Construction (transport) (A4)	0.12	0.01
Non-renewable nuclear – MJ (HHV)	Construction (installation) (A5)	0.07	0.01
	End of life (end-of-life) (C2-C4)	0.01	1.03E-03
	Total	1.40	0.13
	Product (raw material) (A1)	1.81	0.17
	Product (transport/manufact.) (A2-A3)	0.02	1.76E-03
Renewable (solar, wind, hydroelectric, and	Construction (transport) (A4)	0.06	0.01
geothermal) – MJ (HHV)	Construction (installation) (A5)	0.03	2.75E-03
	End of life (end-of-life) (C2-C4)	0.01	5.07E-04
	Total	1.92	0.18
	Product (raw material) (A1)	0.38	0.04
	Product (transport/manufact.) (A2-A3)	0.01	1.19E-03
Ponowable (biomass) MIL (UU)	Construction (transport) (A4)	0.05	4.43E-03
Renewable (biomass) – MJ (HHV)	Construction (installation) (A5)	0.02	1.63E-03
	End of life (end-of-life) (C2-C4)	0.00	4.41E-04
	Total	0.47	0.04

Table 6: Material Resources Consumption per m² and ft² of Installed Membrane⁵

Material Resources Consumption	Stage	1 m ² of MM6125®	1 ft ² of MM6125®
	Product (raw material) (A1)	0	0
	Product (transport/manufact.) (A2-A3)	6.40	0.59
Non renewable material receives a log	Construction (transport) (A4)	0	0
Non-renewable material resources – kg	Construction (installation) (A5)	0	0
	End of life (end-of-life) (C2-C4)	0	0
	Total	6.40	0.59
	Product (raw material) (A1)	0	0
	Product (transport/manufact.) (A2-A3)	0.04	3.26E-03
Renewable material resources – kg	Construction (transport) (A4)	0	0
kenewable malenal resources – kg	Construction (installation) (A5)	0	0
	End of life (end-of-life) (C2-C4)	0	0
	Total	0.04	3.26E-03
	Product (raw material) (A1)	30.07	2.79
	Product (transport/manufact.) (A2-A3)	0.57	0.05
Net fresh water – L	Construction (transport) (A4)	2.39	0.22
Nei liesh walei – L	Construction (installation) (A5)	2.00	0.19
	End of life (end-of-life) (C2-C4)	0.21	0.02
	Total	35.23	3.27
	Product (raw material) (A1)	0	0
	Product (transport/manufact.) (A2-A3)	2.67E-03	2.48E-04
Non barardous waste generated ka	Construction (transport) (A4)	0	0
Non-hazardous waste generated – kg	Construction (installation) (A5)	0	0
	End of life (end-of-life) (C2-C4)	0	0
	Total	2.67E-03	2.48E-04

 $^{^{\}rm 5}$ Values may not add up due to rounding.



HYDROTECH



Material Resources Consumption	Stage	1 m ² of MM6125®	1 ft ² of MM6125®
	Product (raw material) (A1)	0	0
	Product (transport/manufact.) (A2-A3)	0.07	0.01
Hazardous waste generated – kg	Construction (transport) (A4)	0	0
nazaradous wasie generalea – kg	Construction (installation) (A5)	0	0
	End of life (end-of-life) (C2-C4)	6.39	0.59
	Total	6.46	0.60

4.6. Life Cycle Impact Assessment - Interpretation

Potential environmental impacts

As observed in Figure 3 **raw materials manufacturing** is the main contributor to the impacts on global warming (47%), acidification of land and water (50%), eutrophication (45%), smog creation (25%) and ozone depletion (84%). **Asphalt** production (52% of the membrane composition) represents the main source of impacts and accounts for 9 to 90% of the raw material manufacturing impacts, regardless of the environmental impact category. **SBS** is the second major contributor in the raw manufacturing stage and contributes mainly to global warming (9%) and acidification (11%). **Recycled oil** is a major contributor on nonrenewable nuclear (69%) category.

The **transport of raw materials** (mainly by truck) and the **transport of membrane to project sites in US and Canada** (by train and truck) is also a significant contributor to the impacts on global warming (27%), acidification of land and water (38%), eutrophication (37%), smog creation (62%) and ozone depletion (9%). Due to the use of propane and gasoline to melt and agitate the membrane, the **installation stage** is a major contributor to global warming (23%), acidification of land and water (10%), eutrophication (15%) and smog creation (10%). The membrane manufacturing stage (emissions of energy consumption and waste at Hydrotech's plant) is not a major contributor and represents between 0.1 and 1.1 % of the life cycle impacts, regardless of the environmental impact category.

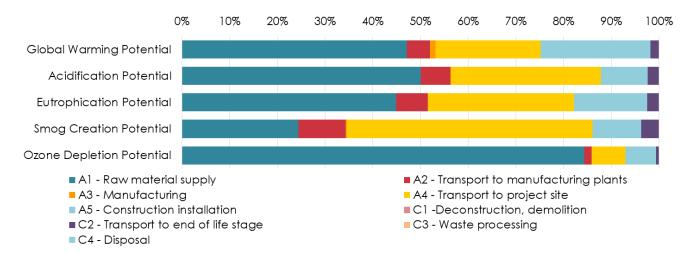


Figure 3: Relative contributions of the main processes in the production of MM6125®





Use of resources and generation of waste indicators

Natural gas, coal (in the electricity grid mixes) and petroleum are non-renewable energy resources used to produce raw materials and to fuel truck, train and ship. Natural gas is also used during the membrane manufacturing to heat the plant. Crude oil is also a raw material used for the production of polymer-modified asphalt cement and for the production of distillates (petroleum) hydrotreated heavy naphthenic. The use of crude oil as raw material was reported in the Non-renewable fossil indicator.

Hazardous wastes are mainly composed of **oil and asphalt residues**, **laboratory tests** and **membranes that did not meet the standards**. Non-hazardous wastes mainly include **plastic** and **cardboard wastes which are recycled**.





5. Additional environmental information

Product Improvement

Hydrotech's commitment to environmental sustainability has led the company to take action towards the reduction of its product's environmental footprint. The company had therefore gradually replaced primary kaolin with post-consumer inert filler. Today, kaolin has been completely replaced by this post-consumer inert filler. In addition to achieving the same mechanical properties as kaolin, post-consumer inert filler has lower environmental impacts. Since there is no industry benchmark, a third-party reviewed LCA which includes a comparison between the environmental impacts of the same product but with slightly different formulations can be used as a reference for the Multi-Attribute Optimization option in the LEED® credit for Building disclosure and Optimization – Environmental Product Declarations. In order to contribute to LEED®'s points, the newer formulation must be better than the older one on at least three of the six impact categories defined by LEED®.

It was demonstrated in the LCA report that the environmental profile of the current MM6125®'s formulation is better (i.e. lower impacts) than the old formulation for at least 3 environmental impact categories.

Recycled Content

MM6125® is made of post-consumer inert filler, recycled tires and recycled oil. Through the manufacture of its products, Hydrotech thus contributes to the diversion of materials from landfills. The post-consumer recycled content⁶ can help projects integrating MM6125® to earn up to **1 potential point towards LEED®v4 rating systems**. MM6125®'s Recycled Content Claim was validated by Underwriter Laboratories (UL)⁷.

Contribution to Green Building Certification Schemes

The publication of this Product-specific Type III EPD^{8,9} can help projects integrating MM6125® to earn up **to 2 potential points towards LEED®v4 rating systems.**

Content of Regulated Hazardous Substances

MM6125® does not contain¹⁰ substances that are identified as hazardous according to normative requirements of the target market.

https://www.usgbc.org/node/2616376?return=/credits/new-construction/v4/material-%26amp%3B-resources].

¹⁰ Hydrotech does not intentionally use regulated hazardous substances. Only, due to a lack of traceability, recycled content could be contaminated by such substances, but this is beyond Hydrotech's control.



⁶ Recycled content, recycled content is the sum of postconsumer recycled content plus one-half the pre-consumer recycled content, based on cost. Products meeting recycled content criteria are valued at 100% of their cost for the purposes of credit achievement calculation [LEED v.4 MR Credit, Building product disclosure and optimization - sourcing of raw materials, Option 2. leadership extraction practices (1 point), <u>https://www.usgbc.org/node/2616388?return=/credits/new-construction/v4/material-</u> <u>%26amp%3B-resources</u>].

⁷ Report Number : 98150-4210, project number : 47880881606, validation period : 10/24/2017 – 10/24/2018.

⁸ Product-specific Type III EPD, products with third-party certification (Type III), including external verification in which the manufacturer is explicitly recognized as the participant by the program operator are valued as one whole product for purposes of credit achievement calculation [LEED v.4 MR Credit, Building product disclosure and optimization - environmental product declarations, Option 1. environmental product declaration (EPD) (1 point),

⁹ Refer to product improvement paragraph in section 5 [LEED v.4 MR Credit, Building product disclosure and optimization environmental product declarations, Option 2. multi-attribute optimization – point 2 : USGBC approved program (1 point), https://www.usgbc.org/sites/default/files/pcr committee process and resources part b.pdf].



6. GLOSSARY

6.1. Acronyms

••••	
CFC-11	Trichlorofluoromethane
CH₄	Methane
CO ₂	Carbon dioxide
CSA	Canadian Standards Association
EPD	Environmental Product Declaration
eq.	Equivalent
ft²	Square foot
GHG	Greenhouse gas
ISO	International Organization for Standardization
kg	kilogram
CFC 11	Trichlorofluoromethane
CO ₂	Carbon dioxide
EOL	End of life
HHV	Higher heating value
km	Kilometer
lb	Pound
LCA	Life cycle assessment
LCI	Life cycle inventory
LEED	Leadership in Energy and Environmental Design
MJ	Megajoule
Mm	Millimeter
m²	Square meter
m ³	Cubic meter
N	Nitrogen
NOx	Nitrogen oxide
NSF	NSF International – program operator
PCR	Product Category Rules
O ₃	Ozone
Sb	Antimony
SO ₂	Sulfur dioxide
VOC	Volatile organic compound





6.2. Environmental Impact Categories and Parameters Assessed

The acidification potential refers to the change in acidity (i.e. reduction in pH) in soil and water due to human activity. The increase in CO₂ emissions and other air pollutants (e.g. NO_x and SO₂) generated by the transportation and manufacturing sectors are the main causes of this impact category. The acidification of land and water has multiple consequences: degradation of aquatic and terrestrial ecosystems, endangering numerous species and food security. The concentration of the gases responsible for the acidification is expressed in sulphur dioxide equivalents (kg SO₂ equivalent).

The **eutrophication potential** measures the enrichment of an aquatic or terrestrial ecosystem due to the release of nutrients (e.g. nitrates, phosphates) resulting from natural or human activity (e.g. the discharge of wastewater into watercourses). In an aquatic environment, this activity results in the growth of algae which consume dissolved oxygen present in water when they degrade and thus affect species sensitive to the concentration of dissolved oxygen. Also, the increase of nutrients in the soils makes it difficult for the terrestrial environment to manage the excess of biomass produced. The concentration of nutrients causing this impact is expressed in nitrogen equivalents (kg N equivalent).

Net fresh water consumption accounts for the imbalance in the natural water cycle created by the water evaporated, consumed by a system or released to a different watershed (i.e. not its original source). This imbalance can cause water scarcity and affect biodiversity. This indicator refers to the waste of the resource rather than its pollution. Also, it does not refer to water that is used but returned to the original source (e.g. water for hydroelectric turbines, cooling or river transportation) or lost from a natural system (e.g. due to evaporation of rainwater). The quantity of freshwater consumed is expressed as a volume of water in meter cube (L of water consumed).

The **global warming potential** refers to the impact of a temperature increase on the global climate patterns (e.g. severe flooding and drought events, accelerated melting of glaciers) due to the release of greenhouse gases (GHG) (e.g. carbon dioxide and methane from fossil fuel combustion). GHG emissions contribute to the increase in the absorption of radiation from the sun at the earth's surface. These emissions are expressed in units of kg of carbon dioxide equivalents (kg CO₂ equivalent).

The **ozone depletion potential** indicator measures the potential of stratospheric ozone level reduction due to the release of some molecules such as refrigerants used in cooling systems (e.g. chlorofluorocarbons). When they react with ozone (O₃), the ozone concentration in the stratosphere diminishes and is no longer sufficient to absorb ultraviolet (UV) radiation which can cause high risks to human health (e.g. skin cancers and cataracts) and the terrestrial environment. The concentration of molecules that are responsible of ozone depletion is expressed in kilograms of trichlorofluoromethane equivalents (kg CFC 11 equivalent).

The **smog creation potential** indicator covers the emissions of pollutants such as nitrogen oxides and volatile organic compounds (VOCs) into the atmosphere. They are mainly generated by motor vehicles, power plants and industrial facilities. When reacting with the sunlight, these pollutants create smog which can affect human health and cause various respiratory problems. The concentration of pollutants causing smog are expressed in kg of ozone equivalents (kg O₃ equivalent).

The **renewable/non-renewable primary energy consumption** parameters refer to the use of energy from renewable resources (e.g., wind, solar, hydro) and non-renewable resources (e.g., natural gas, coal, petroleum). The quantity of primary energy used is expressed in megajoules, on the basis of the net calorific value of the resources (MJ, net calorific value).

The **renewable/nonrenewable material resources consumption** parameters represent the quantity of material made from renewable resources or nonrenewable resources used to manufacture a product, excluding recovered or recycled materials. The quantity of these resources are reported in kilograms (kg).





7. REFERENCES

- ASTM International (2017). Product Category Rules For Preparing an Environmental Product Declaration for Water-resistive and Air Barriers (UNCPC 54530 and/or CSI MasterFormat Division 072600 AND 072700). Version 1. Retrieved from <u>https://www.astm.org/CERTIFICATION/DOCS/368.PCR_for_Water-Resistive_Air_Barrier_PCR_final.pdf</u>
- CSA Group (2013). CSA Group Environmental Product Declaration (EPD) Program. Program Requirements. Retrieved from <u>http://www.csaregistries.ca/assets/pdf/EPD_Registry_Program_Requirements.pdf</u>
- CSA (2009). CAN/CSA-ISO 14020:99 Environmental labels and declarations General principles
- CSA (2007). CAN/CSA-ISO 14025:07. Environmental labels and declarations Type III environmental declarations Principles and procedures.

Groupe AGÉCO (2018). Life cycle assessment of hot-applied rubberized asphalt membrane. February 2018.

- ecoinvent (2016). ecoinvent 3.3. http://www.ecoinvent.org/database/ecoinvent-33/ecoinvent-33.html
- ISO (2006a). ISO 14040. Environmental management life cycle assessment principles and framework. International Standard Organization, Geneva, Switzerland.
- ISO (2006b). ISO 14044. Environmental management life cycle assessment requirements and guidelines. International Standard Organization, Geneva, Switzerland.
- ISO (2007). ISO 21930. Sustainability in building construction Environmental declaration of building products. International Standard Organization, Geneva, Switzerland.
- PRé (2015). SimaPro Database Manual, Methods Library. Version 2.8. Retrieved from <u>http://www.pre-</u><u>sustainability.com/download/DatabaseManualMethods.pdf</u>

